

# The Confidence Index of the Hungarian Tourism Sector

Anna Adamecz Vienna,09.12.2008

## **Ecostat Government Institute for Strategic Research of Economy and Society**



#### What we do?

- researches, analyses, forecasts
- impact studies for the public and the private sector
- surveys, confidence indexes
- developing and operating econometric models
- special information services for public and private orders
- business database based on the tax return details of the Hungarian enterprises and companies

## **Department for Economic Analyses**



# Ecostat's business surveys – business climate and confidence indexes

- Ecostat Surveys of the Business Sector (monthly confidence index of the Hungarian enterprises TOP100 and SMS's, details on sectors (industry, commerce, etc.)
  - New methodology from 2008: panel of 7000 enterprises
- Survey of Households quarterly CCI
- Survey of Property Market quarterly Property Barometer®
- Survey of Tourism biannual Tourism Barometer®



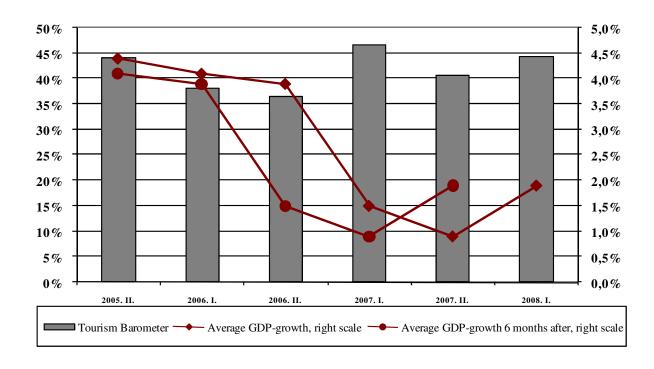
- reason: needed to forecast the development of tourism

The Ecostat Tourism Barometer® is not just an index; added up from 3 elements:

- 1. **The Tourism Barometer index** calculated from supply-side only; expectations of
  - Hungarian tour operators
  - Catering providers (restaurants, etc.)
  - Accommodation providers (hotels)
- 2. Analyses of the results from the **demand side** surveys (households and enterprises)
- 3. Analyses of the available **statistical dataset** on tourism (data from Central Statistical Office of Hungary, etc.)



- first survey in 2005, by now 6 surveys done -monitoring short-run expectations: half year ahead
  - The Ecostat Tourism Barometer® Index, 2005-2008





## The Methodology of the Ecostat Tourism Barometer® Index I.

- Questions used for calculating the index are common in all three questioners (supply only: tour operators, accommodation and catering providers)
- 1. What do you think, how is going to change the **economic growth in Hungary** in the next half a year?
  - it's going to be significantly higher it's going to be slightly lower
  - it's going to be slightly higher it's going to be significantly lower
  - it's going to be the same
- 2. What do you think, how is going to change the economic growth **in your own** sector in the next half a year? (5 possibilities)
- 3. What do you think, how is going to change the growth **of your own company** in the next half a year? (5 possibilities)
- 4. What do you think, how is going to change the **number of** the local and foreign **guests** using your services in the next half a year? (2\*5 possibilities)



## The Methodology of the Ecostat Tourism Barometer® Index II.

- 3 questionnaires, 5 questions each with 5 possibilities to answer: the Ecostat TBI is the **simple average** of the 3 sub indexes based upon the 3 questionnaires (sub index of tour operators, sub index of catering providers, sub index of accommodation providers)
- sub indexes are calculated as the weighted average of the number of each answers (1,0-0,75-0,5-0,25-0,0-the highest number for the best answer)



# The Methodology of the Ecostat Tourism Barometer® Index III. – an example

Example of 5 questioners	Weights	Number of answers				
		1. question	2. question	3. question	4. question	5. question
Number of answers		5	5	5	5	3
best	1	1	0	0	0	0
second best	0,75	0	1	2	2	2
no changes	0,5	0	0	2	3	0
bad	0,25	2	2	1	0	1
worst	0	2	2	0	0	0
Total value per question		1,5	1,25	2,75	3	1,75
Average value per answer		0,3	0,25	0,55	0,6	0,5833333
Sub index (simple average)	0,46					
TUB index: simple average of the 3 sub indexes						

Ecostat Government Institute for Strategic Research of Economy and Society



# The Methodology of the Ecostat Tourism Barometer® – non-index questions

#### Supply side

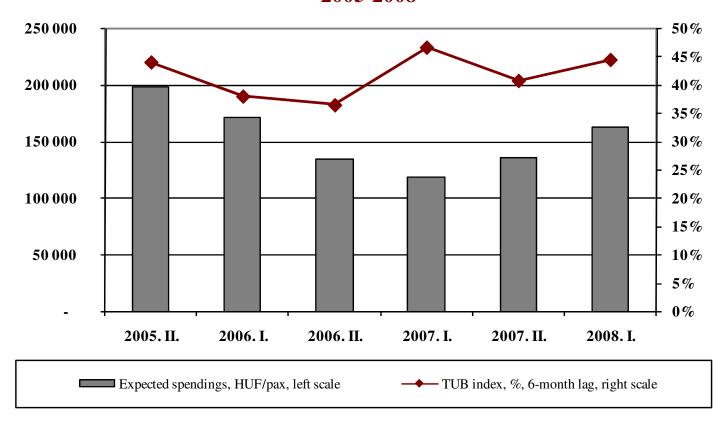
- introducing new services
- having investments; financing
- new competitors
- employment plans for the next half a year
- opinion about the attractive or affective factors of the economy, the economic policy and Hungary

#### Demand side – Households

- holiday practices
- holiday plans domestic and abroad
- holiday spending in the next 3 month



## The expected spending of households in the next 3 months, 2005-2008





# The Methodology of the Ecostat Tourism Barometer® – non-index questions II.

#### Demand side – Households

- purpose of traveling, way of traveling, accommodation etc.;
- how they organize the holiday (travel agency, internet, etc.);
- how they judge the financial situation of their family and how it may change in the next year.

#### Demand side – companies (TOP-100 and SMS's)

- tourism-related allowances to the employees;
- how much they are planning to spend on traveling, conferences and trainings in the next year;
- conferences, trainings, related services (accommodation, etc.);

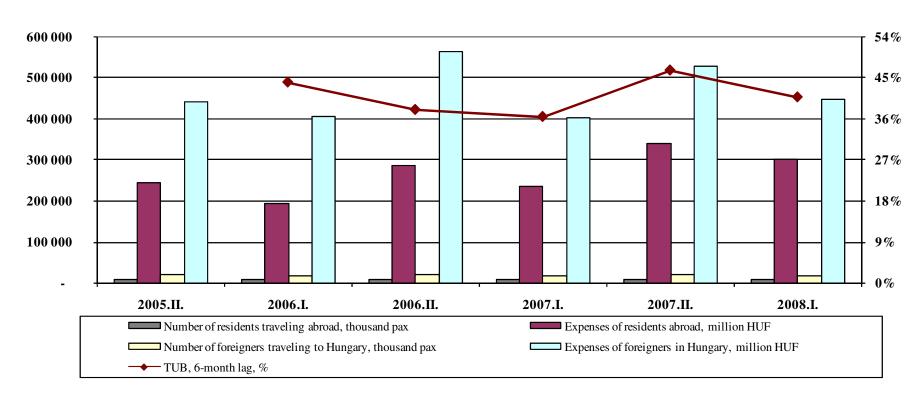


The Methodology of the Ecostat Tourism Barometer® – statistical data

- Central Statistical Office of Hungary: hotel indicators, accommodation turnover, characteristics of domestic and international travels

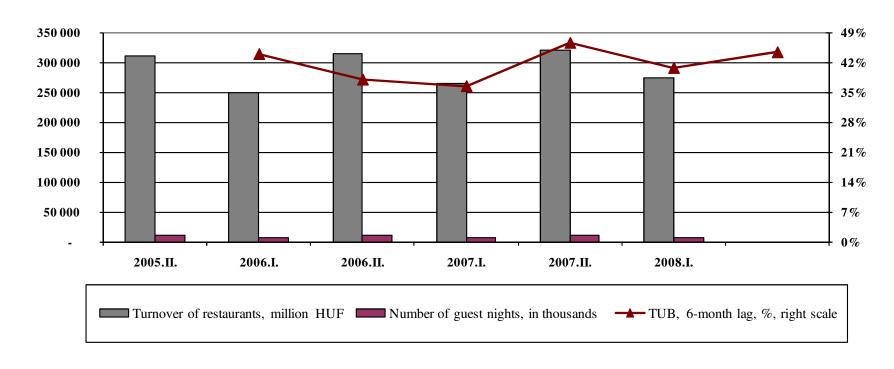


## The relation between the Ecostat Tourism Barometer® Index and the tourism data, 2005-2008





## The relation between the Ecostat Tourism Barometer® Index and the tourism data II., 2005-2008





Publication of the Ecostat Tourism Barometer®

- in Hungarian only; no English edition
- can be ordered from www.turizmusbarometer.hu upon registration
- please contact me on <a href="mailto:anna.adamecz@ecostat.hu">anna.adamecz@ecostat.hu</a> for temporary accessibility

Thank you for your attention!